# LOTUSLINE France 2025





The key to Sound



#### The key to Sound

## **History & Innovation**

At the end of 2005, a professional range of high quality loudspeakers was born – LOTUSLINE.

2006	LOTUSLINE has applied three proprietary technologies in three series:
to	SIC <sup>™</sup> technology in Lotusline SB series
2007	MVC <sup>™</sup> technology in Lotusline MA series
2007	SHM <sup>™</sup> collinear waveguide technology in Lotusline LA system
2009	LOTUSLINE acquired its own compiler software EASE Focus,
2009	called LA system.
0011	LOTUSLINE applied a new proprietary technology CLS™(Coaxial
2011	line source) technology.
	LOTUSLINE has licensed EASE Focus 2 and applied a new
	proprietary technology, SSA <sup>™</sup> (Spherical source array)
2013	SSA based cabinets are arrayable asymmetrical elements to be
	used unitary or coupled up to full hemispherical perfectly coherent
	point source.
2016	LOTUSLINE first proposed the concept of spherical waves. This
2016	technology was first applied to the SSA series.
	LOTUSLINE officially authorized the establishment of the Asia-
2021	Pacific Operations Center in Guangzhou, China. This operations
	center works closely with Europe to become a big family.
	LOTUSLINE first proposed the concept of precise adjustable
2024	radiation and adaptive adjustment, to fully prepare for the
	innovative application of AI in the field of professional acoustics
	in the future

LOTUSLINE systems are state of the art innovative products and offer the sound designer, sophisticated but easy to use electro acoustic tools, which are the key to sound.

## Contact & Support

### **EUROPE**

#### LOTUSLINE ACOUSTICS SARL FRANCE

26 rue Damrémont 75018 Paris FRANCE

E-mail: info-fr@lotuslinepro.com Web: www.lotuslinepro.com

#### **CHINA**

### LOTUSLINE ELECTRO ACOUSTICS CO. CHINA

#101 No.178 Jinlong Road Shiqi Town Panyu District Guangzhou CHINA

E-mail: info-ch@lotuslinepro.com Web: www.lotuslinepro.com

The key to Sound

## Coaxial Technology

Classical arrangement of two way loudspeakers uses separate transducers positioned on a common front baffle. In the transition frequency region, due to the difference of path length between the listening point and the two separate sources, spatial frequency answer cannot be homogenous. This problem is particularly sensitive for short field listening such as stage monitoring and small venues.

By superposing both of the two sources, coaxial technology eliminates the problem and creates a perfect homogenous acoustic field on all the speaker coverage as well horizontally as vertically.

The advantages of the coaxial approach include: single point source radiation, total wavefront coherency at all frequencies and superimposed LF/HF dispersion characteristics that are free of polar lobbing effects typical of traditional horn and woofer combinations. The net result is natural, studio monitor level sound quality that is ideal for proximity use.

Lotusline MA & MQ series include two different coaxial arrangements.

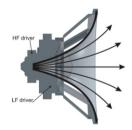
The first one uses the main driver cone as horn load for the HF driver

This arrangement offer the largest possible conical coherent coverage and is used in MA8v2, MA10v2, MA12v2 and MA15v2.

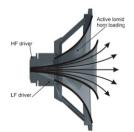
The second one uses a separate horn for the HF driver.

This arrangement offers smaller aperture angles and higher lomid efficiency by loading the main cone in its throat region. We call it "active" horn loading.

This arrangement is used in MQ60.



Standard coaxial arrangement



Coaxial active norn arrangement

## Line Source Technology

All line arrays are not line sources! What's the difference?

A true line source array generate an homogenous acoustic field on all its coverage area, in all its frequency range and is free of interference problems. The net result is the same sound from near field to far field.

The conception of a true line source encounters a lot of technical problems the designer has to solve. The main one is the fusion of all individual sources in only one virtual line source in order to generate on all the frequency range a perfect free of lobbing effects toroidal wavefront. If the solution is evident for low frequencies, this is not the same piece of cake for high ones. The acoustical size of a sound source is close to the wavelength of the generated signal. At 100Hz, the wavelength is 3.4m, so, two speakers distant of 1.2m (half the wavelength) create a perfect coherent source. At 1kHz, the wavelength is only 34cm and these two speakers are no more a coherent source and generate interferences. At 10kHz, the wavelength is 3.4cm and there are no speakers able to realize the performance to be smaller than 1.7cm in the real professional sound reinforcement world.

Many improvements have been made in line source technology, but the physical remain the same.

SHM  $^{\text{TM}}$  and SIC  $^{\text{TM}}$ , Lotusline proprietary technologies applied in LA series, are fundamental improvements in professional loudspeaker design.

By respecting line source rules and all other acoustic laws, Lotusline LA series are true line source line arrays with a real behaviour close to the mathematical theory.

## Proprietary Technologies



The key to Sound

### SHM<sup>™</sup> Technology

SHM<sup>TM</sup> (Single Horn loaded Midrange) improve dramatically midrange bandwidth and efficiency by avoiding multiple components dispersion and using collinear mid and hi frequency horns layout.

First line array uses mid drivers on plane baffle. Small improvements in efficiency have been made by using compression load midrange directly in the front common waveguide, but creating irregularities in frequency response, and dispersion in characteristics due to the multiplication of components. Actually, coaxial midrange equipped with rear standard HF driver is used in common acoustic chamber imposing a long path to high frequency waves. Lotus Line Array uses the shortest possible design by positioning the toroidal HF drivers in front of the midrange driver.

SHM<sup>TM</sup> technology reduces the total harmonic distortion both in high frequencies by minimizing the length of waveguides and in low mid by increasing the radiating surface of the driver.



## **CLS**<sup>™</sup> Technology

CLSTM (Coaxial Line Source) technology is the definitive solution for two way configuration line source symmetrical array systems.

Standard two way line source arrays using only one low frequency driver are asymmetrical cabinets, CLS™ based Lotusline CL series are symmetrical and optimized minimum front baffle sized.

CLS<sup>TM</sup> technology offers all advantages of coaxial active horn arrangement applied to line source array systems. It means, minimum front baffle size, perfect symmetry of the baffle and so, perfect symmetry of the coverage.

Lotusline CL series uses CLS<sup>™</sup> technology, increasing the efficiency in low mid region, shaping the wavefront from spherical to ovoid and increasing consequently the maximum crossover frequency in vertical coupling.

## SSA<sup>™</sup> Technology

SSA™ (Spherical Source Array) technology is Lotusline's answer to an old question: How to build a high SPL, compact and configurable, true point source system?

SSA<sup>TM</sup> cabinets are mathematically equivalent to a portion of a spherical segment whose acoustic centre at the centre of the mother sphere. In more simple words, SSA<sup>TM</sup> cabinets are like pieces of orange, they can be used individually and can also rebuild a complete fruit.

SSA<sup>TM</sup> cabinets are perfectly arrayable without audible interferences, even in very high frequencies.

Each cabinet can be used unitary for covering small areas or coupled with other SSA™ cabinets for larger ones.

## MVC<sup>™</sup> Technology

MVC<sup>™</sup> (Multi Vent Convection) technology, increase the power handling capacity of vented loudspeaker by combining acoustical and cooling functions of vents. Multiple curved vents are placed around the main loudspeaker offering a natural air convection flow lowering the temperature of the voice coil in any working position. MVC<sup>™</sup> equipped speakers are much more thermal breakdown proofed than standard ones, and decrease thermal compression by lowering nominal temperature of the moving coil.

The MVC<sup>™</sup> (multi vent convection) technology, allows the Lotusline CL, MQ and MA series to handle nominal full power capacity in any working position.



## SIC<sup>™</sup> Technology

SIC™ (Single Interactive Chamber) technology, increases bandwidth and efficiency while reducing total volume of vented bass loudspeaker by combining rear and front load in the same volume. Because rear and front load do not work in the same frequency region, it is possible, with a special calculation layout, to fuse both functions in only one. In practice, SIC™ technology, by using this new physical approach, virtually suppresses one of the two volumes and dramatically reduce the total size of vent loaded subwoofer.

Further advantage of SIC™ technology is the better cooling of the loudspeakers due to the exceptionally large size of the vent aperture.

#### **Lotusline Technologies**

#### SIC<sup>™</sup>technology used in SB Series

Best versus frequency-extension to size ratio Hi efficiency Better cooling

#### MVC<sup>™</sup> and Coaxial technologies used in MQ and MA Series

Point source, regular spatial response, perfect acoustic field Better cooling, lo thermal compression in any working position

### ${\rm CLS}^{{\scriptscriptstyle \mathsf{TM}}},\,{\rm MVC}^{{\scriptscriptstyle \mathsf{TM}}}$ and Coaxial technologies used in CL Series

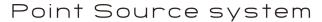
True line source system
Point source, regular spatial response, perfect acoustic field
Better cooling, lo thermal compression in any working position

### SSA<sup>™</sup>, MVC<sup>™</sup> technologies used in SSA Series

Spherical source array system
Point source arrangement
Better cooling, lo thermal compression in any working position

#### SHM<sup>™</sup> and line source technologies used in LA Series

True line source system
Low distortion at hi SPL
Perfectly coherent arrays controlling vertical opening





MA series

The key to Sound

### MA 15v<sub>2</sub> / MA 12v<sub>2</sub> / MA 10v<sub>2</sub> / MA 8v<sub>2</sub>

The Lotusline MA series loudspeaker enclosures provide a versatile system that is designed for high quality distributed sound reinforcement or high performance monitoring. Using true point source coaxial technology, the Lotusline MA series features advanced components in a flexible, multipurpose format that is suitable for either touring or fixed installation.

The MA series are passive two-way loudspeaker. The low/mid section comprises a bass driver loaded in a 4thorder MVC<sup>™</sup> enclosure, The hi section includes a High Frequency compression driver assembled in a coaxial configuration along with the full low section loudspeaker providing a conical opening.

Further advantages of the coaxial approach include: single point source radiation, total wavefront coherency at all frequencies and superimposed LF/HF dispersion characteristics that are free of polar lobbing effects typical of traditional horn and woofer combinations. The net result is natural, studio monitor level sound quality that is ideal for proximity use.

The MA series provides a very coherent acoustic field with 90°-120° conical coverage.

The MVC<sup>™</sup>(Multi Vent Convection) technology, allows the Lotusline MA series to handle nominal full power capacity in any working position.

The enclosure comprises two angles side, 45° and 60° for stage monitor application and include two 35mm built in stand supports as well as four wood integrated handles and 5 cargo standard rigging points.

The Lotusline MA series crossovers are build with air core inductors, MKP capacitors and wirewound resistors.

The Lotusline MA series apply full power handling with low thermal compression.

#### Product line / Fly rigging accessories











## MA Series

The key to Sound

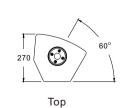
## MA 8v2 Point source system Coaxial technology Passive Two way system Single point source Conical 120° waveguide Natural sound reproduction ■ MVC<sup>™</sup> Bass-reflex cooling Full power handling with low thermal compression Designed for high performance fixed installation and touring or stage monitoring OEM factory presets for approved digital processors

The Lotusline MA8v2 loudspeaker enclosures provide a versatile system that is designed for high quality distributed sound reinforcement or high performance monitoring. Using true point source coaxial technology, the Lotusline MA series features advanced components in a flexible, multipurpose format that is suitable for either touring or fixed installation.

The MA8v2 is passive two-way loudspeaker . The low/mid section comprises a 8 inch bass drive loaded in a 4th order MVC<sup>™</sup> enclosure, The hi section includes an annular tweeter assembled in a coaxial configuration along with a the low/mid loudspeaker providing a conical opening. The MA8v2 uses provides a very coherent acoustic field with 120° conical coverage.

The MA8v2 is also ideal for distributed sound reinforcement and can be used in A/V, broadcast, theatres, clubs, multi-purpose venues or corporate events.

EATURES	Low Section	High Section	
Frequency range with processor (±3dB)	60Hz to 1800 Hz	1800 Hz to 20 kHz	
Sensitivity@1W/1m, f>80Hz1	93 dB SPL		
Maximum continuous level at 1m²	115 dB SPL		
Peak level at 1m, f>65Hz	118 dB SPL		
Nominal impedance	8 Ohms		
Nominal horizontal coverage@-6dB³	120° conical		
COMPONENTS			
Transducers	1 x 8" weatherproof loudspeaker	1 x dome tweeter coaxially mounted	
Coil diameter	45 mm	25 mm	
Type of load	MVC™ Bass reflex	Conical Horn	
Power (AES/ Peak )	160 W	/ 320 W	
CONSTRUCTION & CHARACTERISTICS			
Cabinet	18mm birch plywood with internal braces		
Crossover	Internal passive network		
Connectors <sup>4</sup>	4 x Speakon NL4MP		
Handles	2 wood integrated handles		
Rigging	4 inserts for Omnimount 60 series, 5 standard cargo points		
Dimensions (H x W x D)	433 x 302 x 260 mm		
Net unit weight	11.6 kg 25.6 lbs		
Gross weight, packed	13.4 kg 29.5 lbs		



33

Side

- 1. Sensitivity is the average SPL measured over the components rated bandwidth
- 2. Power rating displays the long term AES power handling capacity using pink noise with a 6 dB crest factor over the components rated bandwidth 3. Directivity is averaged over the 600Hz-12 kHz range.

  4. The SPEAKON connectors are wired, hot: pin 2+, cold: pin 2-.



## LOTUSLINE ACOUSTICS SAR FRANCE

26 rue Damrémont 75018 Paris, FRANCE

E-mail: info@lotuslinepro.com • Web: www.lotuslinepro.com